Insights

Riyadh Metro

Driving the Next Wave in Real Estate Transformation

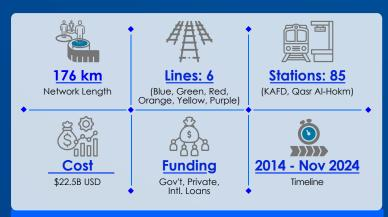
WHERE CONNECTIVITY FUELS PROPERTY GROWTH



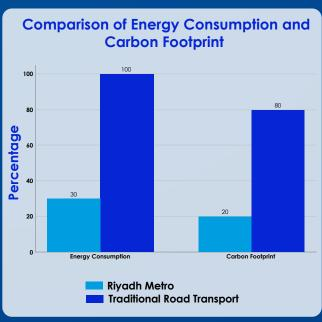
Riyadh Metro: Shaping Tomorrow's Cityscape

The driving force behind Riyadh's urban transformation.

As the Riyadh Metro reshapes the city's landscape, real estate values are on a fast track to unprecedented heights—unlocking new opportunities in every district



Driverless Trains: The Riyadh Metro will operate entirely driverless, similar to advanced systems in Paris and Singapore.

















Riyadh Metro: Connecting Districts, Connecting Lives

Six innovative lines bridging Riyadh's iconic destinations.



Line 1 - Blue

N-S, 38 km, 22 stations (Olaya & Bat'ha)



Line 2 - Red

E-W, 25 km, 13 stations (King Abdullah Rd. - Stadium)



Line 3 - Orange

E-W, 41 km, 22 stations (Al-Madinah - Second Ring Rd.)



Line 4 - Yellow

N-S, 29 km, 8 stations (Airport - KAFD)



Line 5 - Green

N-S, 13 km, 10 stations (King Abdulaziz St.)



Line 6 - Purple

E-W, 30 km, 8 stations (Abdulrahman bin Aouf St.)





Intelligent fare system

Fair System:

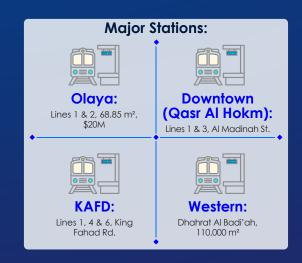
Intelligent, Seamless Ticketing



Smart Card:

NFC, Contactless





Riyadh Metro: A Global Leader in Urban Mobility

Redefining transit with world-class systems and solutions.

Arriyadh Development Authority (ADA), the owner and operator of the system, is undertaking the project to fulfil the demands of Saudi Arabia's growing population, reduce traffic congestion in the metropolis, and improve air quality for residents.



Riyadh Metro Impact:

Balanced Connectivity: **Elevating**

underperforming areas.

Riyadh Bus Network:



Manufacturers: Mercedes, MAN

Mobility:

Students, professionals, residents relocate.

Hospitality Shift:

Clusters forming around metro stations





242 Lion's City

Metro Systems	Year of Operation	Length (km)	Lines	Stations	Technology by	Passengers per Train	Daily Ridership	Project Cost (USD)	
Riyadh Metro	2024*	176	6	85	Siemens, Alstom, Bombardier	1,000	~3.6 million	\$22.5 bn	
Dubai Metro	2009	89.6	2	53	Alstom	700	~700,000	\$7.6 bn	
Doha Metro	2019	76	3	37	Mitsubishi Heavy Industries	750	~500,000	\$36 bn	
Kuwait Metro	2030*	160	4	68	TBD	1,000	~1 million	~\$20 bn	
Singapore MRT	2003	230+	6+	130+	Alstom, Siemens	1,800	~3.4 million	\$30+ bn	
Paris Line 14	1998	16.9	1	13	Alstom	1,000	~550,000	\$2 bn	
Nuremberg U- Bahn	2008	36.5	3	48	Siemens	400	~200,000	\$1.5 bn	
Copenhagen Metro	2002	38.2	4	39	Ansaldo STS	350	~180,000	\$3 bn	
*					Country of Andronality of California following and an all Delivers				

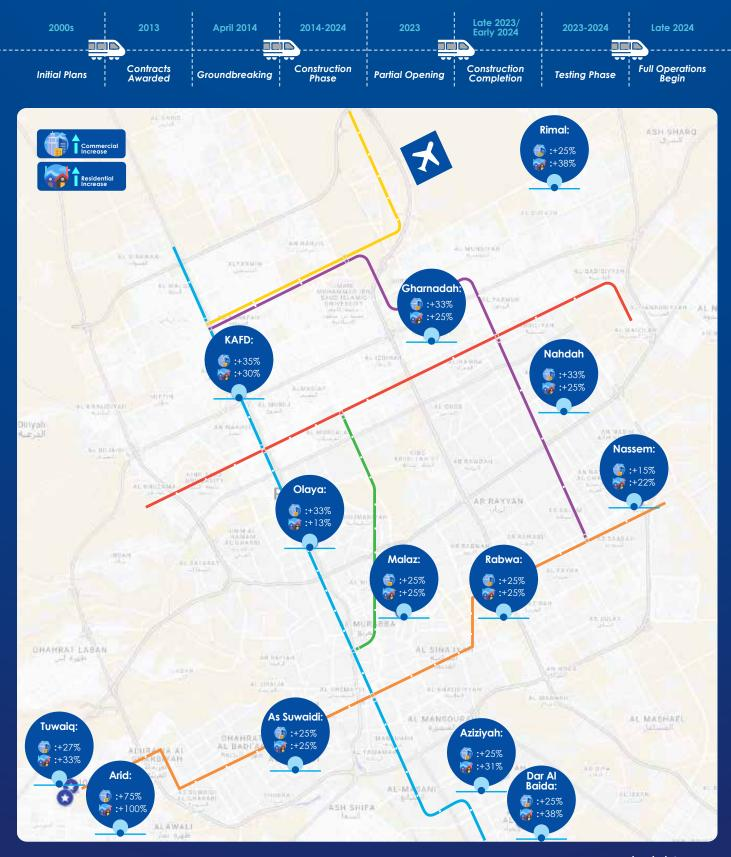
Grade of Automation: GoA4 i.e. fully Automated and Driverless

Riyadh Metro: Driving Real Estate Growth

Catalysing commercial and residential expansion across the city.

Impact of Riyadh Metro on Property Prices (2021 - 2024)

Since the commencement of the pilot testing of the Riyadh Metro in 2021, property prices in both commercial and residential sectors have shown significant growth across multiple districts Impact of Riyadh Metro on Property Prices (2021-2024):



Riyadh Metro: 176 km of Seamless Connectivity

Effortlessly connecting life, work, and play across the city.



DarAlBaidaRabwaAziziyahNahdahGharnadah

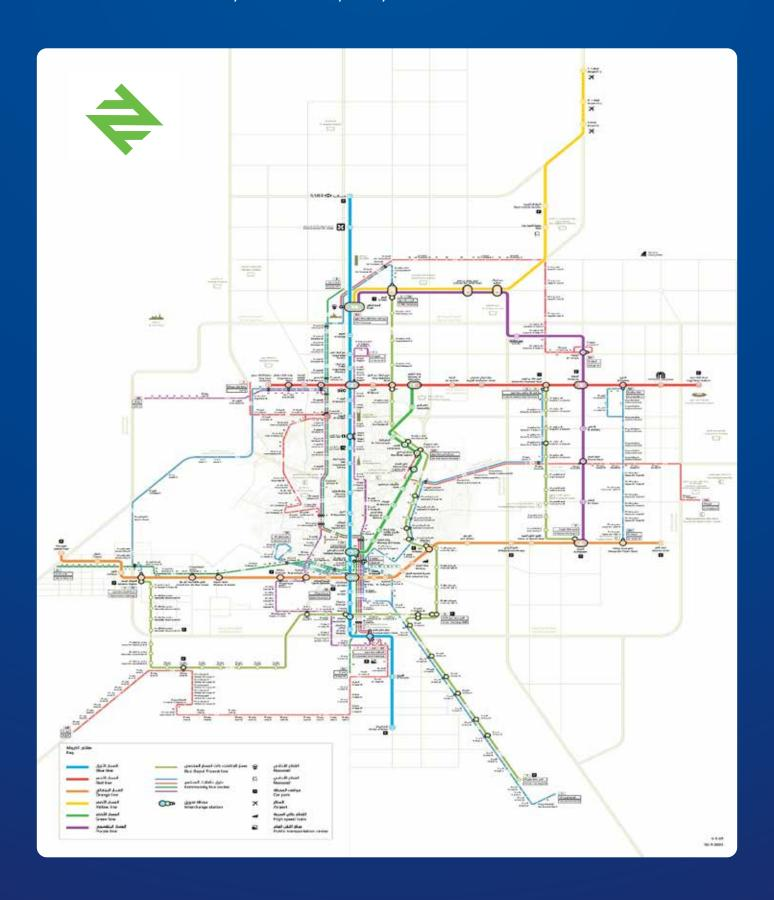
Malaz

Rental Increase: +25%Drivers: High demand, Metro connectivity

- Imam Mohammad Ibn Saud Islamic University (IMSIU): Blue Line
- Al Yamamah University: Yellow Line
- Al Faisal University: Blue Line
- Dar Al Uloom University: Red Line
- King Fahd Medical City (KFMC): Red Line
- Al Maarefa University: Line 4

Riyadh Metro

Where Connectivity Fuels Property Growth



Contact US.

For further information, clarification and discussion concerning the contents, please contact

Asif Iqbal Malik

Partner – Real Estate Advisory

+966 55 517 7076

Mohammad Owais Zubair

Manager – Investment & Transactional Advisory

+966 54 371 7390

Zahid Khan

Assistant Manager – Real Estate Advisory

+966 50 795 5616

Riyadh Office:

107 Legend Tower, King Fahd Road, Riyadh – KSA

Dubai Office:

Office 711, Iris Bay Building, Business Bay, Dubai, UAE

Adelaide Office:

P.O. Box 6387, Halifax Street, Adelaide South Australia 5000

New York Office:

14, Wall Street, 20th Floor, New York 10005 - USA.

UK Office:

37th Floor, 1 Canada Square, London E14 5AA